

WORKSPACE48



The Axis Desking line with the Devise e-Panel divider system embraces features of the modern office and brings you an elite system that works seamlessly on all your favorite Workspace48 fixed desks.



AXIS STRAIGHTLINE



STANDARD FEATURES

- \cdot 2.0" x 2.0" end frames with flush ground weld finish
- 2.0" x 1.0" rails
- · Levelling glides with 3.0" height adjustment
- White worksurfaces are in stock. Other finish options are available with extended lead times
- Silver powdercoat and Arctic White powdercoat to all steel components.
- Standard screen colours in Misty Grey, Slate Charcoal, and Cobalt Blue
- Worksurface height 28.75"

STANDARD WORKTOP SIZES STRAIGHTLINE

48"w x 24"d 60"w x 30"d 48"w x 30"d 72"w x 24"d 60"w x 24"d 72"w x 30"d



Straightline Desk



Straightline Single Sided Double



Straightline Single Sided Triple



Straightline Two Sided



Straightline Two Sided Double



Straightline Two Sided Triple

Frame Color



+ Screen Color

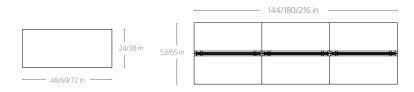


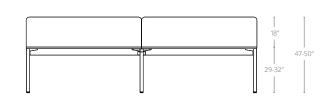




* All dimensions are nominal

UNIT DIMENSIONS





AXIS 90°





STANDARD FEATURES

- \cdot 2.0" x 2.0" end frames with flush ground weld finish
- 2.0" x 1.0" rails
- · Levelling glides with 3.0" height adjustment
- White worksurfaces are in stock. Other finish options are available with extended lead times
- Silver powdercoat and Arctic White powdercoat to all steel components.
- Standard screen colours in Misty Grey, Slate Charcoal, and Cobalt Blue
- Worksurface height 28.75"





90 Degree Workstation



90 Degree Four Pod



90 Degree Two Pod



90 Degree Eight Cluster

Frame Color



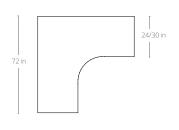
+ Screen Color

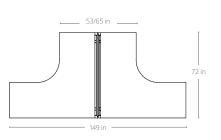


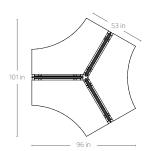


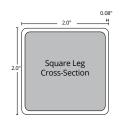


* All dimensions are nomina









AXIS 120°



STANDARD FEATURES

- \cdot 2.0" x 2.0" end frames with flush ground weld finish
- 2.0" x 1.0" rails
- · Levelling glides with 3.0" height adjustment
- White worksurfaces are in stock. Other finish options are available with extended lead times
- Silver powdercoat and Arctic White powdercoat to all steel components.
- Standard screen colours in Misty Grey, Slate Charcoal, and Cobalt Blue
- Worksurface height 28.75"

STANDARD WORKTOP SIZES 120° DEGREE

48" x 48"w x 24"d



120 Degree Workstation



120 Degree Three Cluster



120 Degree 2/3



120 Degree Six Cluster

Frame Color



+ Screen Color







TORONTO +1 416 441 9898

















ANVIL

AXIS

AGILE

STORAGE & RECPTION

MODULUS

MODULUS FLIP

UNI FLIP